

Created in partnership with The Fairtrade Foundation





### **Books**

This section contains an information book, available in both a symbolised and text version, which is included to help build understanding of the topic Fairtrade:

- All About Fairtrade Symbol
- All About Fairtrade Text







# All About Fairtrade





### **All About Fairtrade**

#### **Symbol Book**

Published by Widgit Software Ltd © Widgit Software Ltd 2023

Widgit Symbols © Widgit Software Ltd 2002 - 2023

Tel: 01926 333680

Email: info@widgit.com

Web: www.widgit.com


This resource was created in partnership with The Fairtrade Foundation www.fairtrade.org.uk

All of the materials are copyright. Files and documents printed from those files may be used within the purchasing organisation. They may not be passed to other centres.





All about Fairtrade Page 1 of 16















In the UK

have

many

shops and supermarkets.









It is very easy to buy a wide variety of foods.













Have

you

ever wondered where your food comes from?

















has


often

travelled many

miles

to reach

All about Fairtrade Page 2 of 16

















make choices about the food







These choices depend on taste, quality and price.















These choices

affect the people who

grow












Fairtrade encourages

us

to think about these choices.



All about Fairtrade Page 3 of 16















Farmers around the world work hard

to grow







they



grow



provide the food





we



eat.



The crops



they



grow



include



cocoa



and sugar cane.



Farmers that



grow



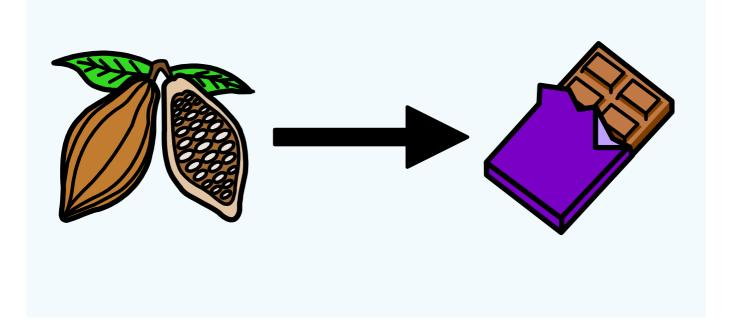


crops are called producers.



FAIRTRADE FOUNDATION

All about Fairtrade Page 4 of 16















companies

buy

crops

from

farmers.









The crops can be used to make products.









The crop

cocoa is used to make chocolate.











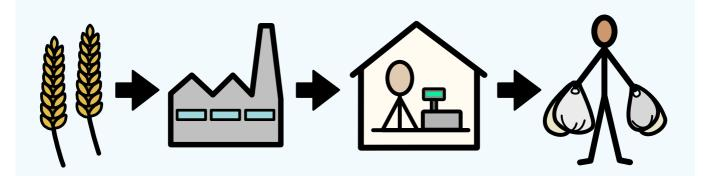


People that

buy products are called consumers.



All about Fairtrade Page 5 of 16











A supply chain

represents the journey of a product.







The supply chain

begins with the farmers.







The supply chain

ends

with the consumer.

or







A supply chain

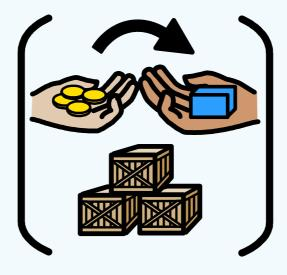
can be

long

short.



All about Fairtrade Page 6 of 16













Buying and selling products is called













Companies buy crops from the farmers.









Crops can be made into products.



Companies



often

pay










the farmers very little money.



All about Fairtrade Page 7 of 16














All about Fairtrade Page 8 of 16







aims

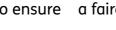








to ensure a fairer trade for farmers.





for



Fairtrade ensures farmers are paid fairly





















Farmers receive



a fair

wage.











Farmers can afford better

and working conditions.



All about Fairtrade Page 9 of 16











The Fairtrade Foundation looks after Fairtrade in the UK.





1992

The Fairtrade Foundation was established in 1992.













The Fairtrade Foundation certifies that a product has met Fairtrade standards.















This means that a farmer has received

a fair

wage

for their

crops.



All about Fairtrade Page 10 of 16











The Fairtrade Mark is a label used to identify Fairtrade products.













The Fairtrade Mark shows that a farmer has been paid fairly.









There are many Fairtrade products available to buy.












Fairtrade products include bananas, flowers and clothes.



All about Fairtrade Page 11 of 16











Buying Fairtrade products is good for farmers.











It means that more companies support Fairtrade.













like Companies to keep













Buying Fairtrade products helps

contribute to a fairer



All about Fairtrade Page 12 of 16

















fair

wages





All about Fairtrade Page 13 of 16













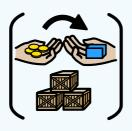




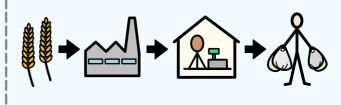
All about Fairtrade Page 14 of 16







trade



supply chain



cocoa









# All About Fairtrade





### **All About Fairtrade**

#### **Text Book**

Published by Widgit Software Ltd © Widgit Software Ltd 2023

Widgit Symbols © Widgit Software Ltd 2002 - 2023

Tel: 01926 333680

Email: info@widgit.com

Web: www.widgit.com


This resource was created in partnership with The Fairtrade Foundation www.fairtrade.org.uk

All of the materials are copyright. Files and documents printed from those files may be used within the purchasing organisation. They may not be passed to other centres.





All about Fairtrade Page 1 of 16



In the UK we have many shops and supermarkets.


It is very easy to buy a wide variety of foods.

Have you ever wondered where your food comes from?

Food has often travelled many miles to reach us.



All about Fairtrade Page 2 of 16



We make choices about the food we buy.


These choices depend on taste, quality and price.

These choices affect the people who grow our food.

Fairtrade encourages us to think about these choices.



All about Fairtrade Page 3 of 16



Farmers around the world work hard to grow crops.

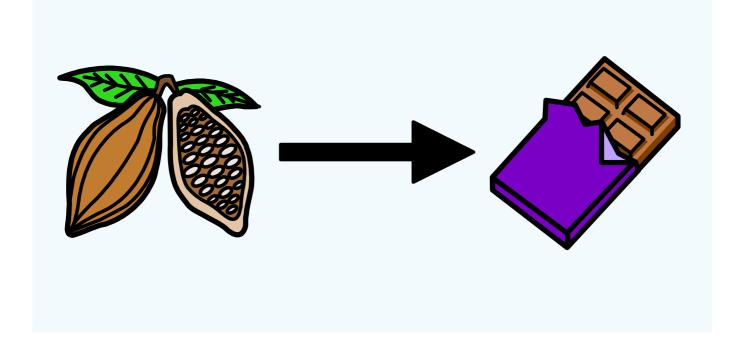
The crops they grow provide the food we eat.

The crops they grow include cocoa and sugar cane.

Farmers that grow crops are called producers.



All about Fairtrade Page 4 of 16



Large companies buy crops from farmers.

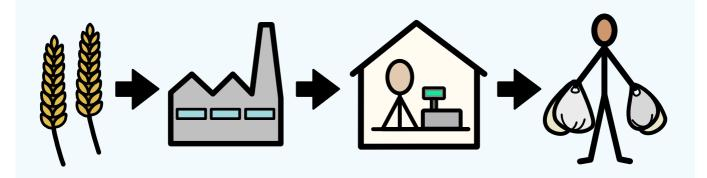
The crops can be used to make products.

The crop cocoa is used to make chocolate.

People that buy products are called consumers.



All about Fairtrade Page 5 of 16



A supply chain represents the journey of a product.

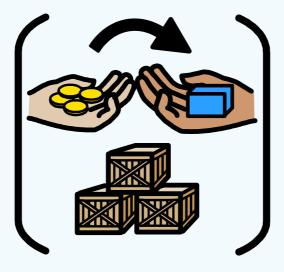
The supply chain begins with the farmers.

The supply chain ends with the consumer.

A supply chain can be long or short.



All about Fairtrade Page 6 of 16



Buying and selling goods is called trade.


Companies buy crops from the farmers.

Crops can be made into products.

Companies often pay the farmers very little money.



All about Fairtrade Page 7 of 16



If farmers receive low wages, life can be hard.


They do not have enough money to pay for basic needs.

Basic needs include a safe home and clean water.

Basic needs also include access to education.



All about Fairtrade Page 8 of 16



Fairtrade aims to ensure a fairer trade for farmers.

Fairtrade ensures farmers are paid fairly for their crops.

Farmers receive a fair wage.

Farmers can afford better living and working conditions.



All about Fairtrade Page 9 of 16



The Fairtrade Foundation looks after Fairtrade in the UK.

The Fairtrade Foundation was established in 1992.

The Fairtrade Foundation certifies that a product has met Fairtrade standards.

This means that a farmer has received a fair wage for their crops.



All about Fairtrade Page 10 of 16



The Fairtrade Mark is a label used to identify Fairtrade products.


The Fairtrade Mark shows that a farmer has been paid fairly.

There are many Fairtrade products available to buy.

Fairtrade products include bananas, flowers and clothes.



All about Fairtrade Page 11 of 16



Buying Fairtrade products is good for farmers.

It means that more companies support Fairtrade.

Companies like to keep their customers happy.

Buying Fairtrade products helps contribute to a fairer world.



All about Fairtrade Page 12 of 16

















.d | '





All about Fairtrade Page 13 of 16

















All about Fairtrade Page 14 of 16













cocoa







## Comprehension

Differentiated comprehension activities are provided, which encourage learners to present their ideas in various ways and respond to different question types.

- Comprehension Pack 1
- Comprehension Pack 2 (Assessment Style Qs)















Comprehension

Overall Objective	To answer questions about a text
Page 2	Draw a line to the correct answer
Pages 3 - 4	Cut and stick the correct answer (various options)
Pages 5 - 6	Written answers - word choices (print back to back)
Page 7	Written answers - no word choices
Page 8	Answer Sheet
Page 9	Word mat to support written answers











Draw a line to the correct answer.







Fairtrade aims to create









Farmers can also be called







Chocolate is made

the Fairtrade Mark.

trade.









Buying

and selling

products is called







A Fairtrade product is identified by















and

the correct answer.





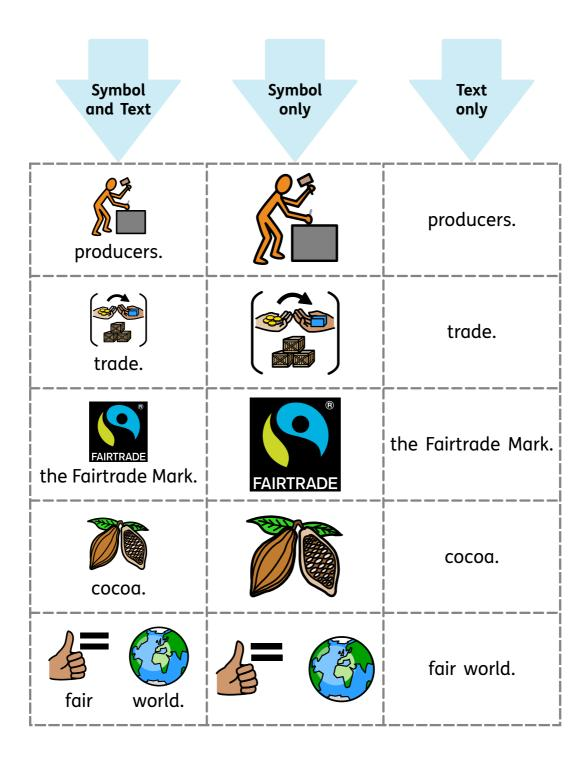



























the questions

and

write

the correct answer.















Fairtrade

aims to

achieve

main

goal?









by







2. **Farmers** 

can be

is

known

what

other name?









Chocolate 3.

made

using

main

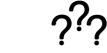
ingredient?











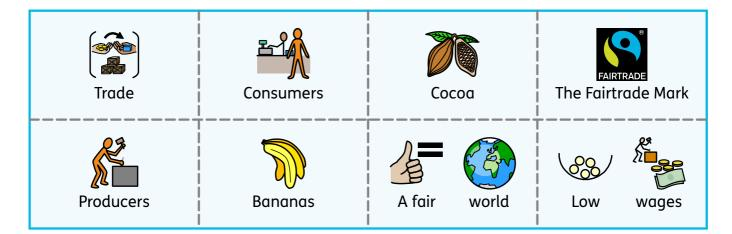




questions and the

write

the correct answer.

















Buying

selling and

products is

known

by

name?









A Fairtrade product is identified by

what

label?

















6. People

who

buy

products

are

known

name?

















1. Fairtrade

aims to

achieve

main

goal?













**Farmers** 

can be

known

by

other

name?











Chocolate is

made using

which

is

main ingredient?













Buying

selling and

products

known

by

name?









A Fairtrade product is identified by

what

label?













People

who

buy

products

are

known

by

name?



2.

3.



**Producers** 

1.

Create a fair world

Cocoa

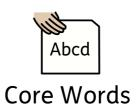
4. Trade

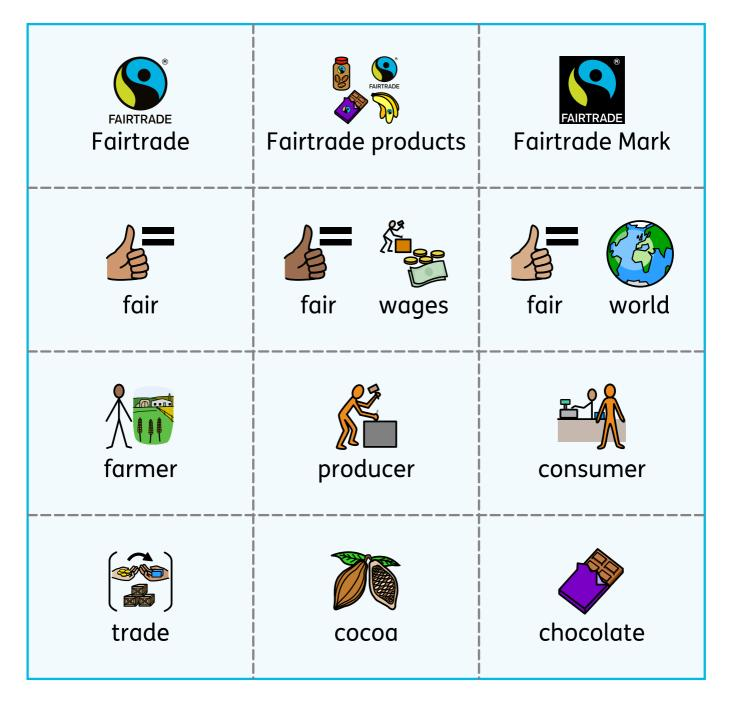
5. The Fairtrade Mark

6. Consumers

























1. Use a ruler to match the parts of the sentences.























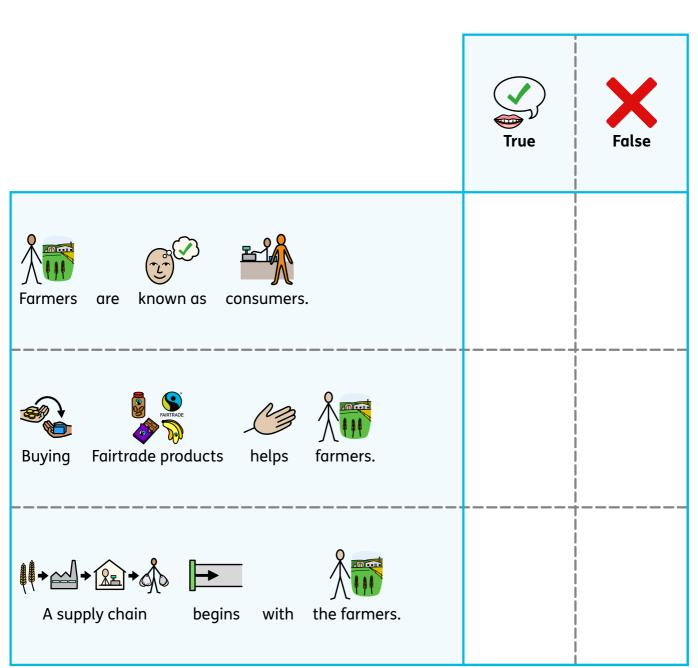








2. Add ticks to show which statements are true and false



















3. Number the sentences from one to four to show the correct sequence.









Consumers

buy

Fairtrade products in supermarkets.















Fairtrade ensures farmers are paid fairly

for their









Farmers work hard to produce











can be used to make products such as chocolate.





















Copy

one

word

from the text to describe what life can be like for farmers.













farmers

receive

low wages,

can be











They do not have enough money to pay for basic needs.



## **Literacy and Maths**

The Reading Skills Pack and the Maths Pack include a variety of activities, covering key curriculum objectives. Colourful Semantics resources are included to support understanding of sentence structure.

- Colourful Semantics
- Maths Pack (Number and Place Value)
- Reading Skills Pack






Colourful Semantics supports children in developing their spoken and written language. It supports the development and understanding of sentence structure by beginning with the verb. Every sentence needs the verb and then 'something else.' If doing this correctly, it will mean there is not always the Who, Doing, What, Where structure which you may have been using previously.

The resource includes a mix of **vocabulary** work based around the colours such as matching, as well as 'true' Colourful Semantics work which focuses on sentence structure. Activities start with the basic single word structure and move through to more grammatically focused activities and onto sentence building / writing.

Colourful Semantics is a system developed by Alison Bryan.













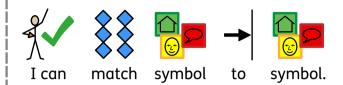


C	_	_	_	_	_	_	_
ι.	n	n	т	е	n	т	5

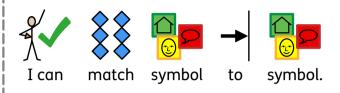
Can be printed off and copied for individual pupils or laminated as a set and reused / photographed for evidence.

Pages 3 - 4	   Matching activities x3 			
Pages 5 - 11	Differentiated activities			
Pages 12 - 17	     Various symbol options 			
Page 18 - 19	     Blank frames 			
Page 20 - 21	   To add description 			





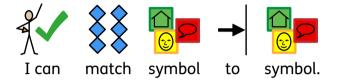






















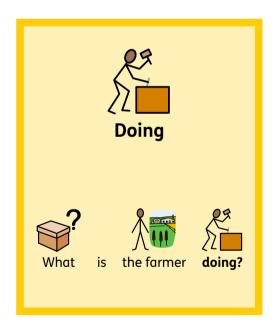






understand

verbs.













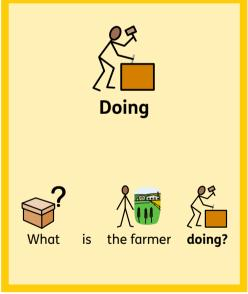




and nouns.



















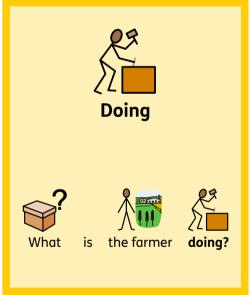


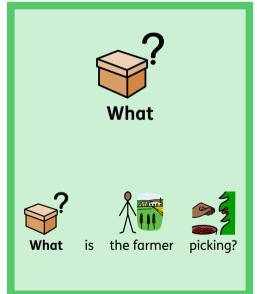
verbs

erbs and nouns.


















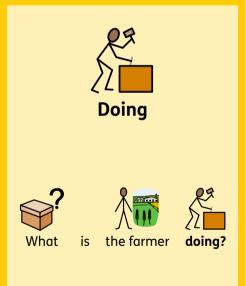


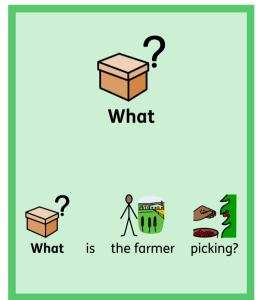



understand the different parts of a sentence.




















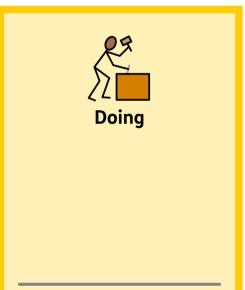


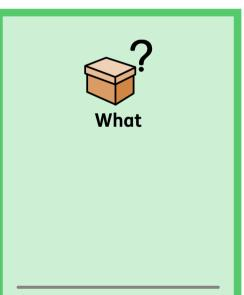



understand the different parts of a sentence.



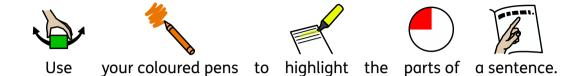






















## The farmer is picking crops in a field.

















I can

compose a sentence.

Use

your coloured pens to write a sentence.

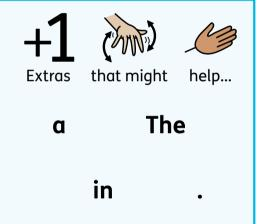































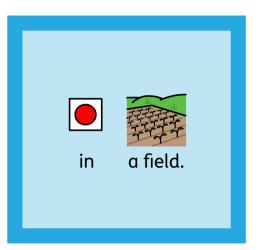



















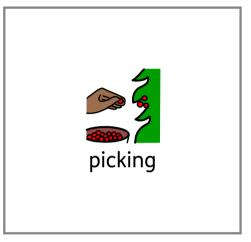





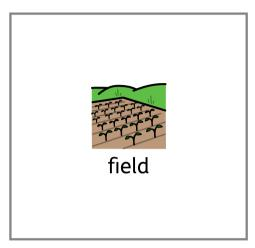
# **Colourful Semantics** The farmer is picking in a field. crops in a The customer is buying products supermarket.



















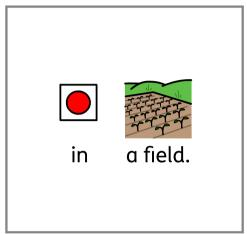








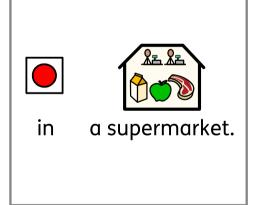














The farmer

is picking

crops

in a field.

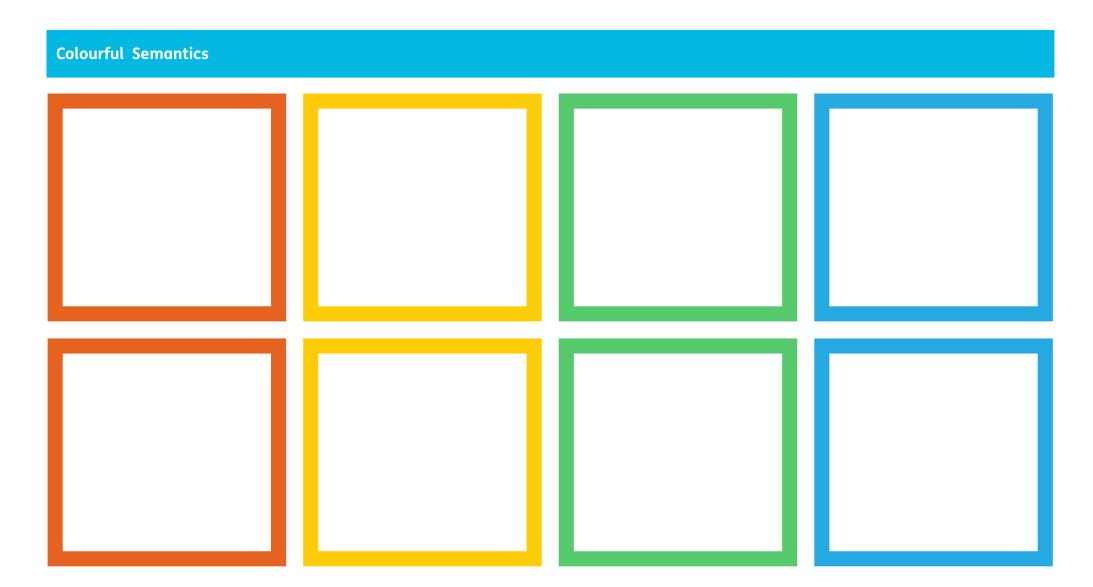
The customer

is buying


products

in a supermarket.
















Cloud

words


Use cloud words to help your learner add more information to their sentence ie big ball, purple chair.

These words can 'float' around and slot in wherever you like to extend the sentence.

Use mine, or chop up and write your own...why not laminate and wipe off to reuse over and over?









Page 2	To write numbers in words (to 10)		
Pages 3-4	To write numbers in words (to 20)		
Page 5	To find 1 more than a number		
Page 6	To find 1 less than a number		
Page 7	To count in steps of 2		
Pages 8-10	To count in steps of 10		
Pages 11-12	To count in steps of 5		
Pages 13-14	To identify number bonds to 10		
Pages 15-16	To identify number bonds to 20		
Pages 17-18	To recognise place value (numbers to 20)		
Pages 19-20	To recognise place value (numbers to 50)		













123

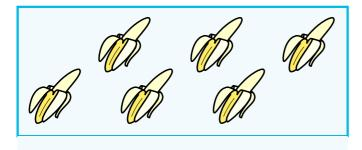


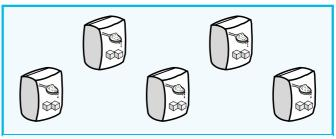
Count

the objects and


write the number in words.

### one two three four five six seven eight nine ten











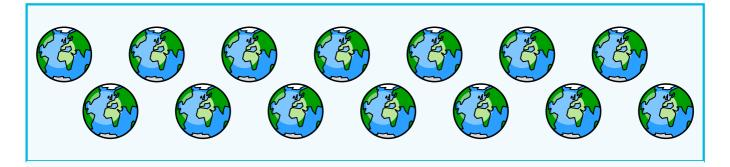





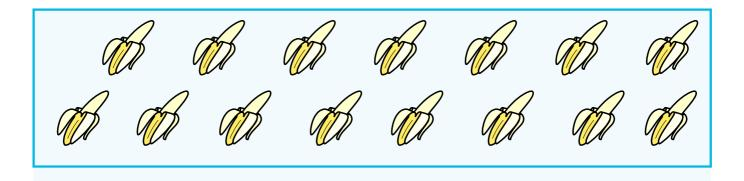




# eleven twelve thirteen fourteen fifteen sixteen seventeen eighteen nineteen twenty









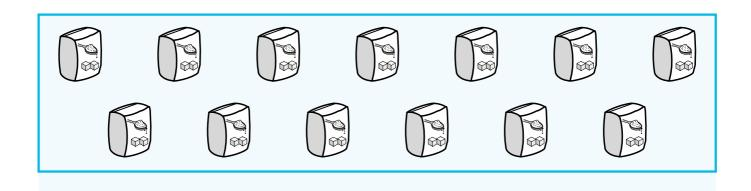




## eleven twelve thirteen fourteen fifteen sixteen seventeen eighteen nineteen twenty























12③

Count

the objects and

one more.

Write

the numeral.



















































































12③

the objects and

find

one less.

Write

the numeral.





































































































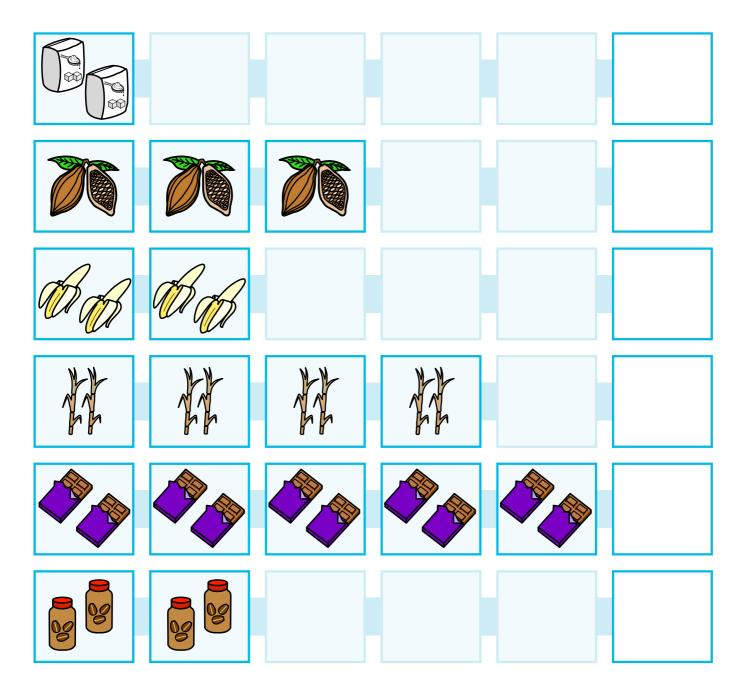


Count the gro

the groups and

write

the total


















Count


the groups and

write

the total.

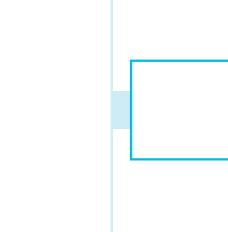






















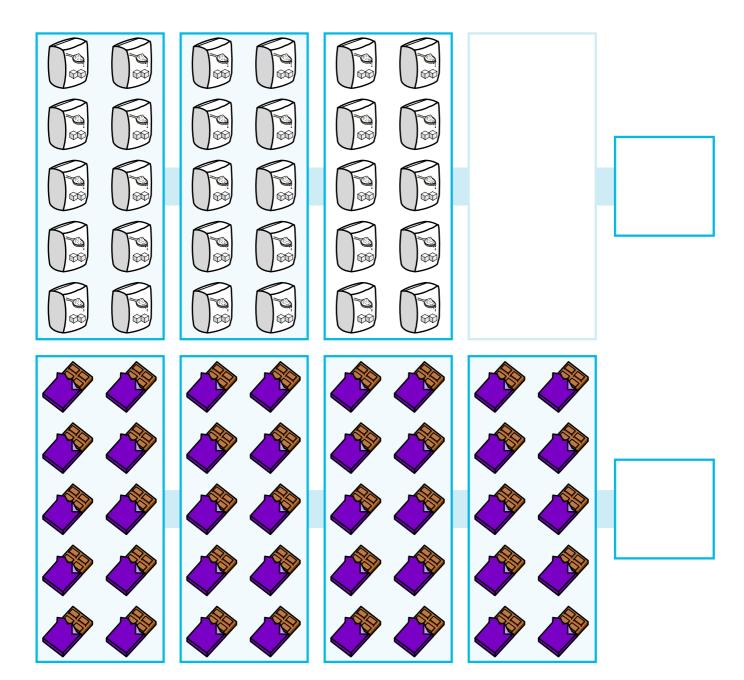




Count the groups and

and write

the total.















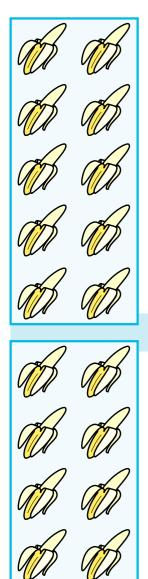



Count


the groups and


write


the total.

























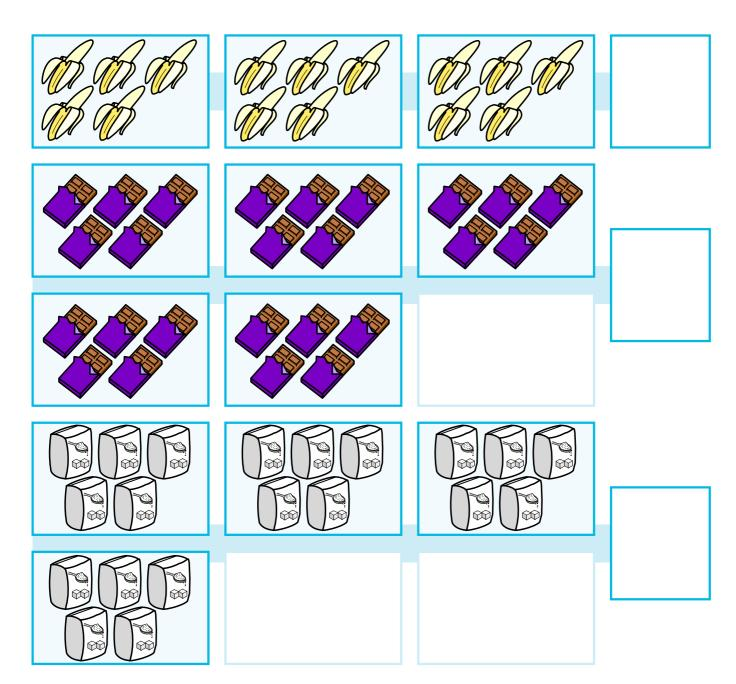


Count

nt the groups and

write

the total.


















Count

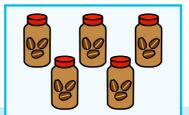
the groups and

write

the total.





















































Draw lines to match number bonds to 10. Remember to use a ruler.













































a ruler.

Draw lines to match number bonds to 10. Remember to use











































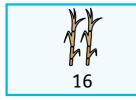


Draw lines to match number bonds to

20.

Remember

a ruler.

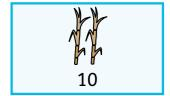




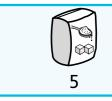


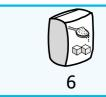


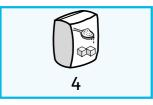


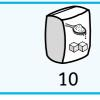


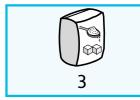


























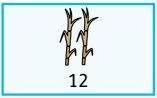




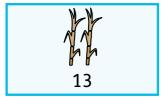


Draw lines to match number bonds to 20. Remember to use a ruler.



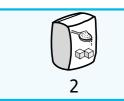


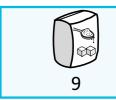


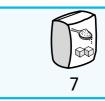


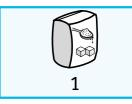


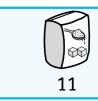


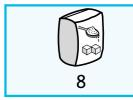






















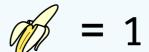






write the answer.








12

























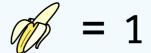




l writ

write the answer.


























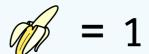






write the answer.






























































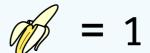




nd w

write the answer.

































































Reading Skills

Pack Content

Contents and G

Overall Objective	To practise key reading skills
Page 2	To read phase 3 words
Pages 3	To read common exception words (Year 2)
Pages 4 - 5	To read words containing one or two syllables
Page 6 - 7	To read words containing two or three syllables
Page 8	To understand alphabetical order
Page 9	To understand alphabetical order (challenge)







#### To read phase 3 words















Read the words and match them to the correct picture. Use a ruler.

food

rain

farmer

coffee

flowers

















#### To read common exception words (Year 2)















Read the words and match them to the correct picture. Use a ruler.

water

people

many

sugar

money







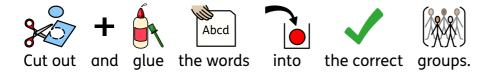






#### To read words containing one or two syllables





FAIRTRADE Fairtrade	coffee	fair
tea	trade	food
crops	products	flowers
farmer	cocoa	world





#### To read words containing two or three syllables





2







3



Which words have two syllables? Which words have three syllables?













Cut out and glue the words into the correct groups.

producer	sugar	chocolate
encourage	wages	fairly
choices	bananas	journey
company	consumer	standards









#### To understand alphabetical order







ABC



Read the words and copy them out in alphabetical order

### a b c d e f g h i j k l m n o p q r s t u v w x y z

	1	
<b>c</b> r o p s		
<b>f</b> ood	2	
<b>t</b> r a d e	3	
<b>b</b> a n a n a	4	
<b>s</b> e ll		
<b>3</b> C 11	5	
<b>p</b> a y		
	6	

_	
3	
4	
5	
6	







#### To understand alphabetical order (challenge)







ABC



Read the words and copy them out in alphabetical order

#### a b c d e f g h i j k l m n o p q r s t u v w x y z

	. 1
<b>s</b> u g a r	_
<b>c</b> r o p s	2
<b>f</b> lower	3
<b>c</b> o c o a	4
<b>t</b> r a d e	5
<b>f</b> arm er	6

1	
2	
3	
4	
5	
6	



### **Topic**

The Topic activities provided aim to help learners recognise the global connections that exist between producers and consumers and understand the processes involved in creating some Fairtrade products.

- From Crop to Product
- Fairtrade Mindmap
- Origins of Fairtrade Products
- Producer to Consumer Journey
- Fairtrade Quiz



















the text to find out how Fairtrade products are produced.















Over 1.7 million farmers and workers are part of Fairtrade globally.



These farmers and workers

grow

a wide variety of















Some

crops

can be purchased and eaten

without any changes.







Examples of this include bananas and oranges.















Some

crops

can be combined with different ingredients to make

products.

e.g.





Examples of this include coffee and chocolate.











A tea plant produces tea leaves.







Tea leaves are picked and dried.









The dried tealeaves are made into









is a popular drink that is enjoyed all around the world.











A cocoa plant produces cocoa pods.









Cocoa beans grow inside cocoa pods.









Cocoa beans are extracted from the cocoa pods and dried.










Cocoa beans can be used to make chocolate.





sugar



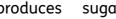








A plant called sugar cane produces















Sugar is stored as a juice in the stalks of the sugar cane.











The juice is extracted and turned into crystallised











People can eat the crystallised





coffee







A coffee plant produces coffee beans.



Coffee beans are



picked



dried.







and







The dried coffee beans can be ground and made into coffee.















Coffee can be used to make

lots of

products such as

cakes

and biscuits.



















Use

a ruler

to match each crop to

the correct

product.







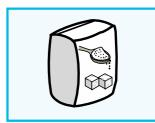


































Use

a ruler

to match each crop

to the correct

product.

































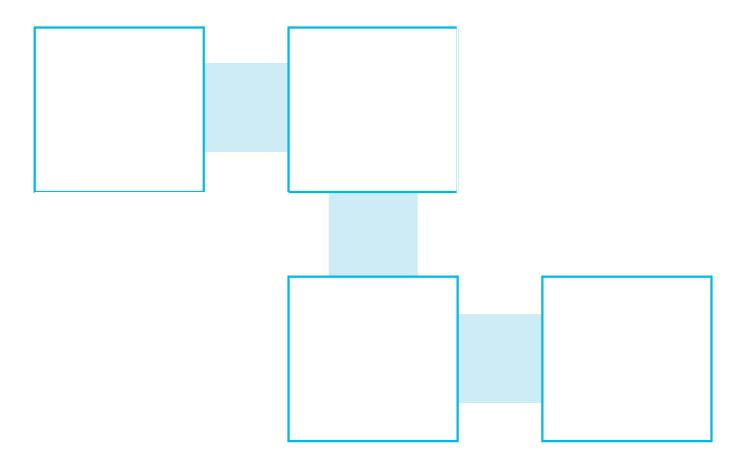


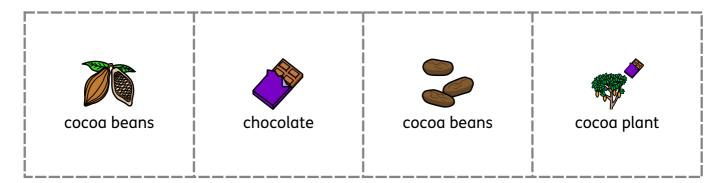






Cut out the pictures and stick them in the correct order.



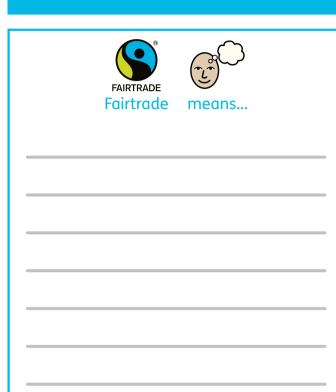








Fairtrade products







FAIRTRADE



Fairtrade is important because...



















you

learnt have

about





know...











Read

the text to learn about where different Fairtrade products are produced.

FAIRTRADE





Fairtrade

farming takes place in different parts of the world.















Fairtrade

crops

are

often

grown

in countries with

tropical climates.





















Countries with

tropical climates experience

warm

temperatures all

year

round.















Countries with

tropical climates experience

high

rainfall. annual

















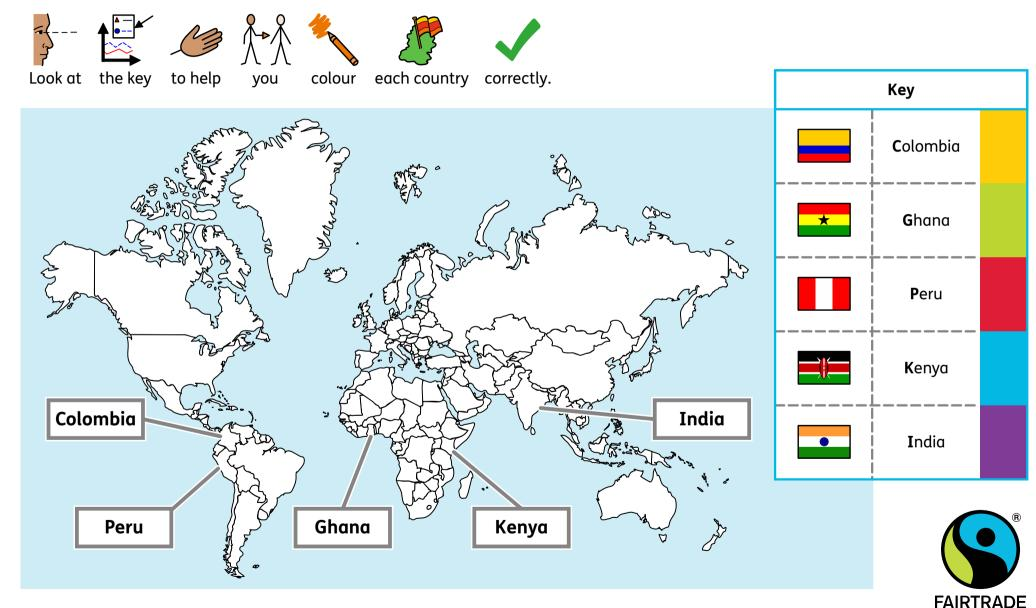
Look at the table to learn about where different Fairtrade products are produced.

**Product** Country Colombia Bananas Ghana Cocoa Coffee Peru **Flowers** Kenya Tea India



























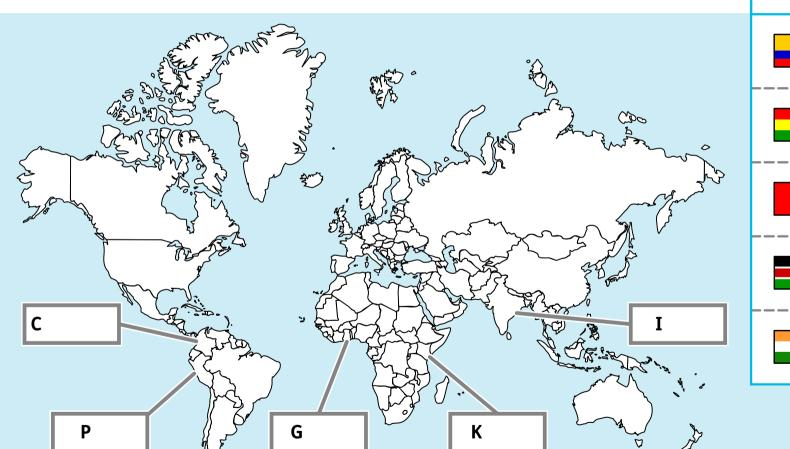



Look at the key to help

each country and

colour it

correctly.

















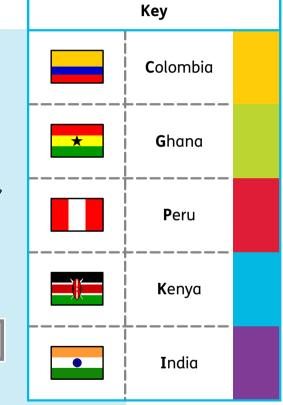


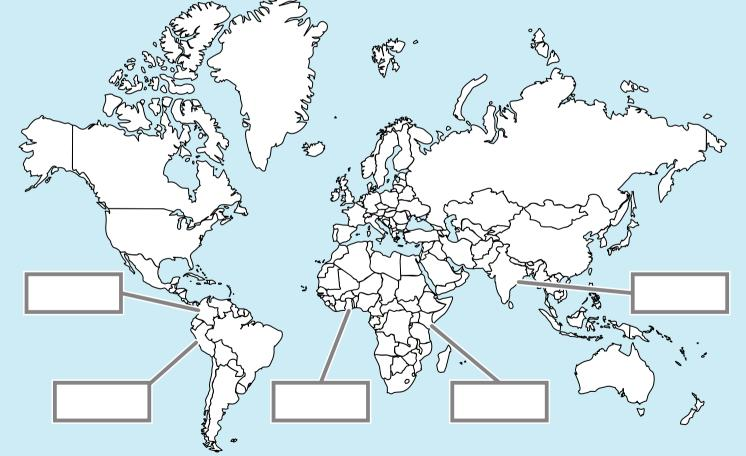






Look at an atlas to locate, label and colour each country correctly.


























Look at an atlas to locate, label and colour each country correctly.







#### **Producer to Consumer Journey**

















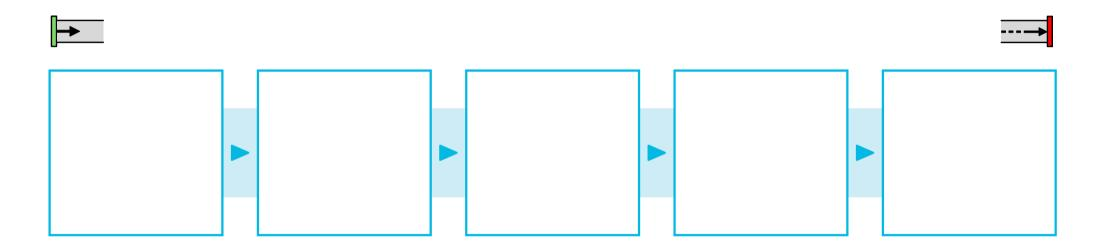




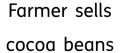




the pictures to show the journey from producer (farmer) to sequence consumer.









Farmer grows cocoa beans



Supermarket buys the chocolate



Cocoa is used to make chocolate



Consumer buys the chocolate



#### **Producer to Consumer Journey**









Farmer grows cocoa beans



Farmer sells cocoa beans



Cocoa is used to make chocolate



Supermarket buys the chocolate



Consumer buys the chocolate



#### **Activities**

A selection of games, colouring pages and writing frames are included to provide opportunities to consolidate understanding.

- Bingo
- Colouring (with labels)
- Colouring
- Cutting Skills
- Dominoes
- Matching Pairs
- Posters
- Wordsearches
- Writing Frames









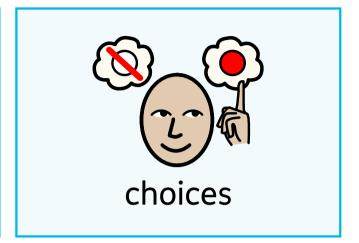


Bingo	Laminate the Bingo boards (curved corners) whole.  Laminate and guillotine the flashcards (squared corners) to go with each board into individual flashcards.  Play Bingo for up to 4 people, encouraging turn taking and social interaction.
Memory	Print off, laminate and guillotine 2 sets of each flashcard. Place them face down and take turns to find a pair.















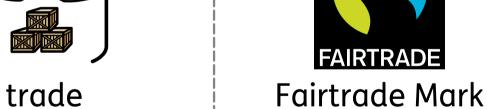

















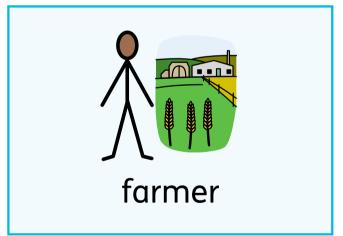




























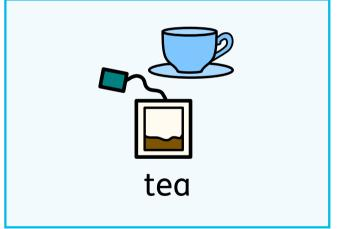



















tea plant

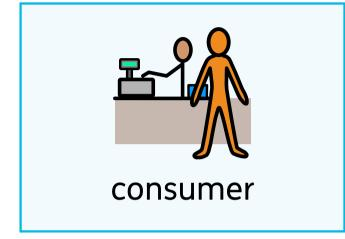






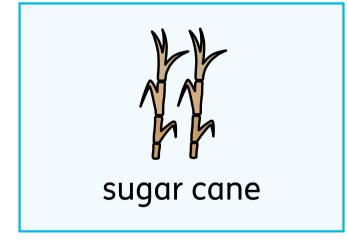


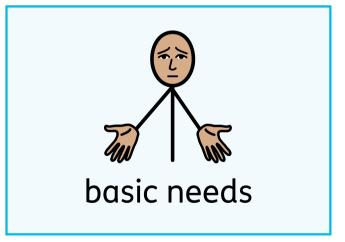


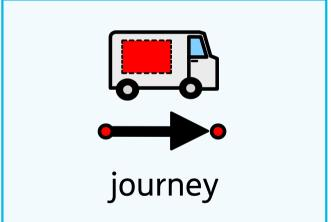




















































### fair world










# fair wages










### basic needs










## farmers










crops










# products










### consumers







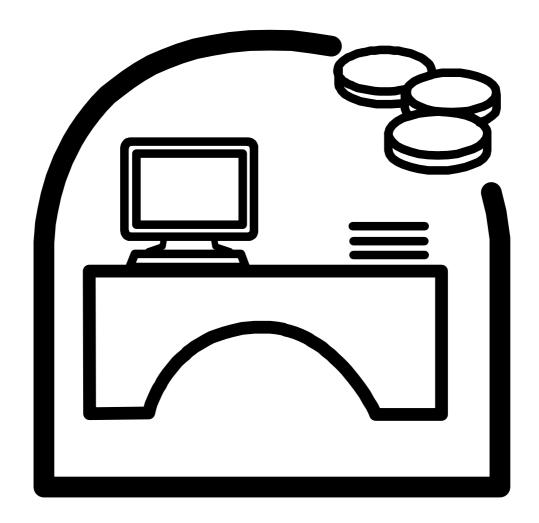


# choices







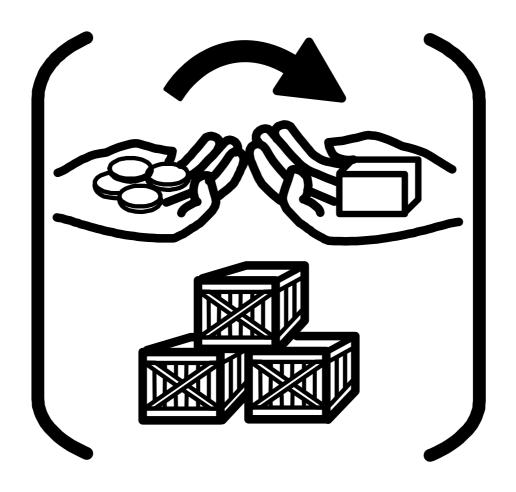


## company







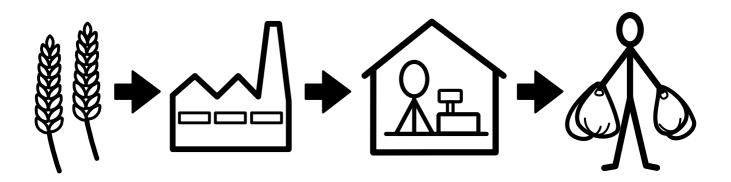


### trade










# supply chain









### banana







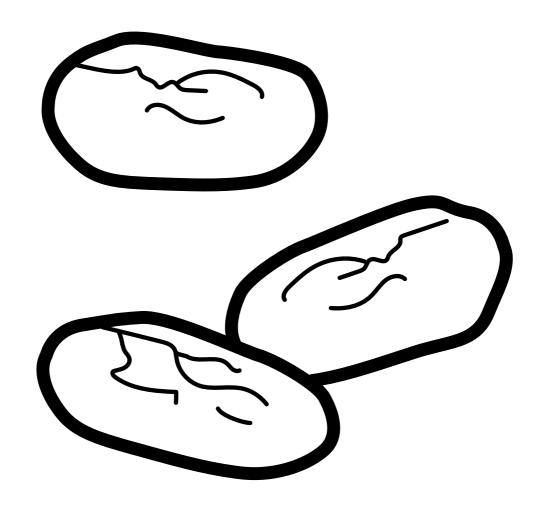


## cocoa pod










### cocoa beans









## chocolate







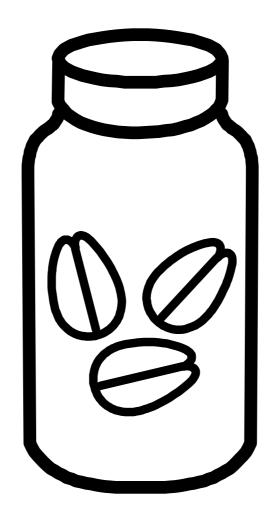


## coffee beans










coffee










## tea leaves



















# sugar cane









sugar



Colouring Page 1 of 23







# FAIRTRADE



Colouring Page 2 of 23










Colouring Page 3 of 23










Colouring Page 4 of 23










Colouring Page 5 of 23










Colouring Page 6 of 23










Colouring Page 7 of 23










Colouring Page 8 of 23










Colouring Page 9 of 23










Colouring Page 10 of 23





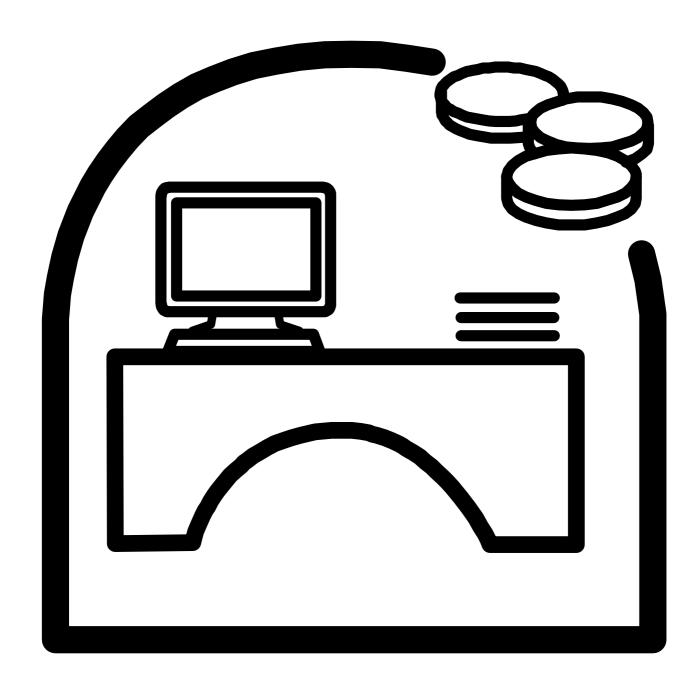




Colouring Page 11 of 23





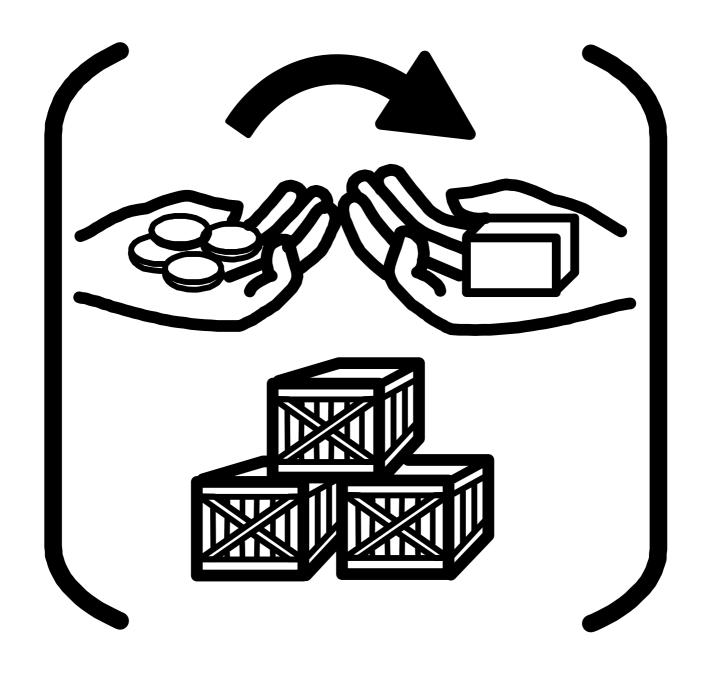




Colouring Page 12 of 23





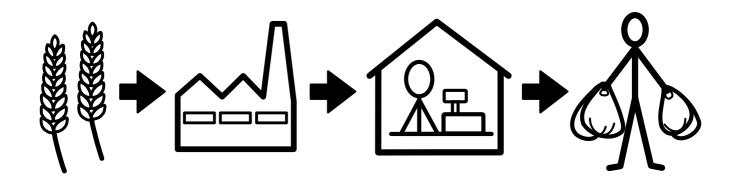




Colouring Page 13 of 23










Colouring Page 14 of 23










Colouring Page 15 of 23





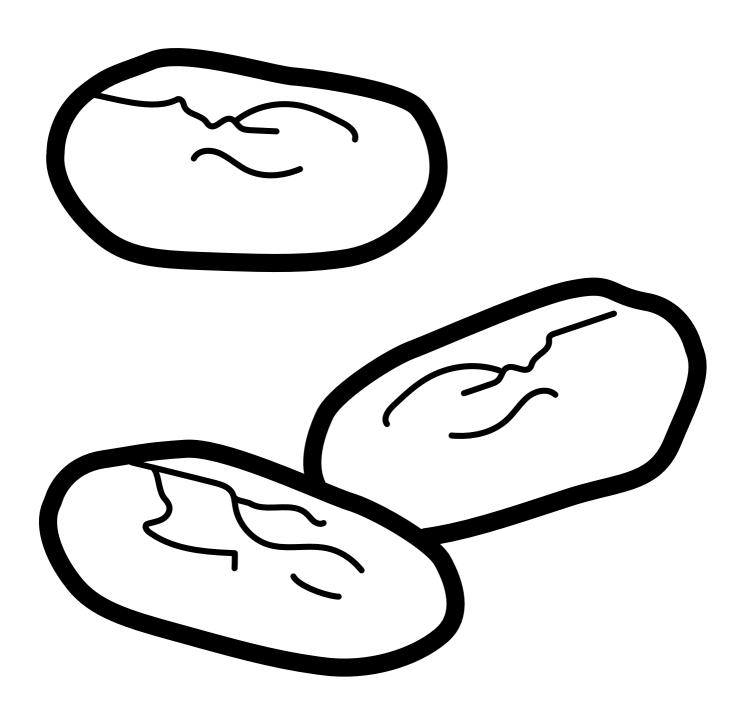




Colouring Page 16 of 23










Colouring Page 17 of 23









Colouring Page 18 of 23









Colouring Page 19 of 23









Colouring Page 20 of 23










Colouring Page 21 of 23










Colouring Page 22 of 23










Colouring Page 23 of 23



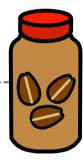







### **Cutting Skills**













Cut along the lines.





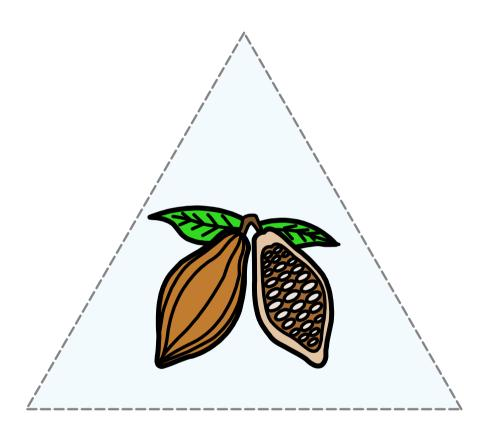


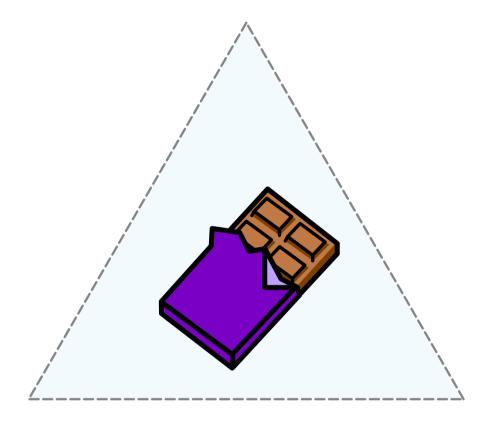


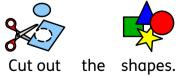




### **Cutting Skills**




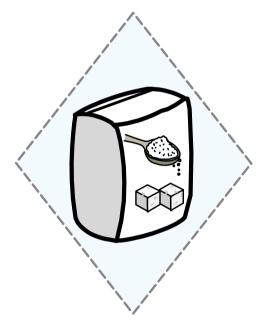














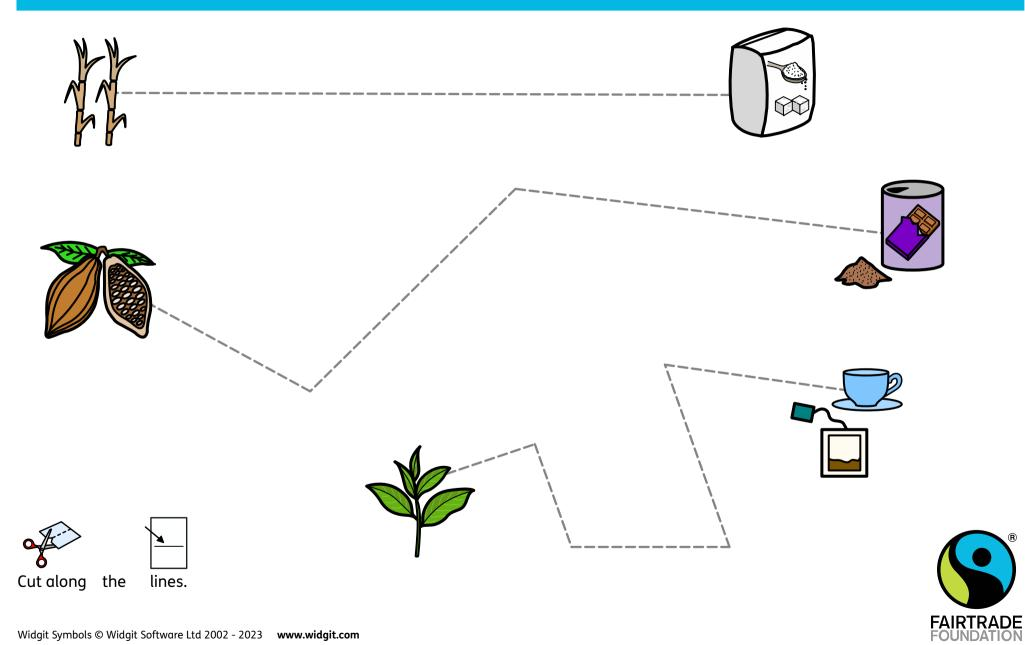




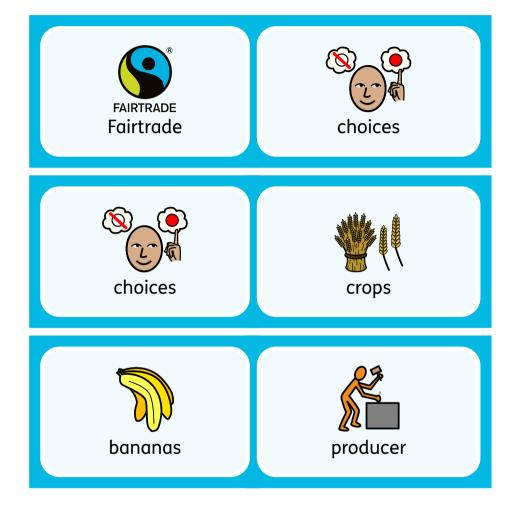
Cut out the shapes.




## **Cutting Skills**



#### **Dominoes**







#### **Dominoes**










Fairtrade Mark





bananas























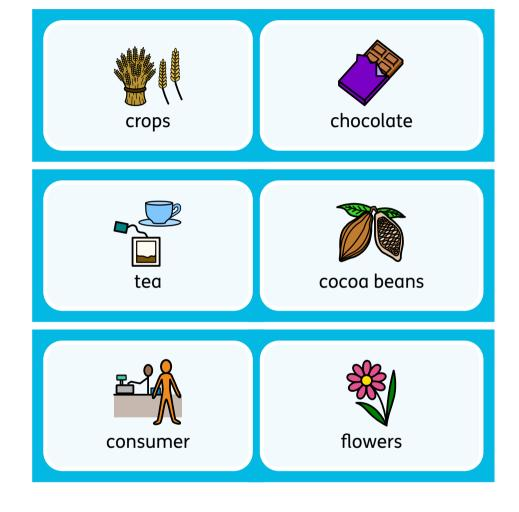


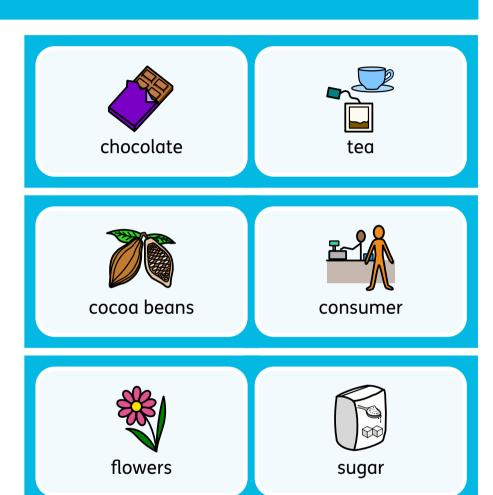






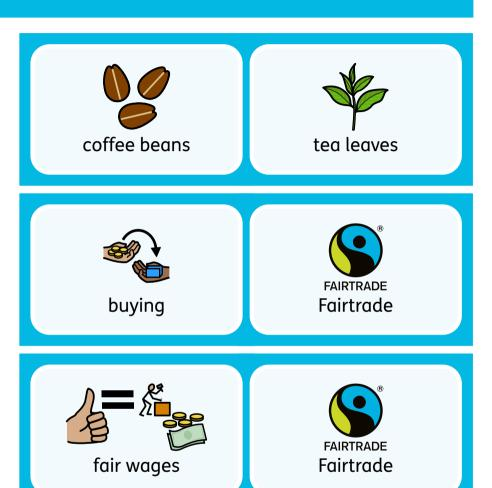














## Matching symbol to word








Fairtrade

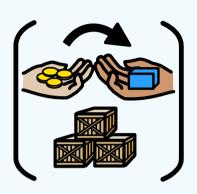
producer

consumer



## Matching symbol to word








crops

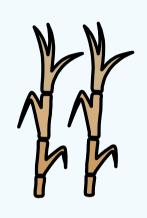
trade

Fairtrade Mark



### Matching symbol to word







cocoa pod

sugar cane

tea leaves



### Matching symbol to definition








Trade which ensures a fair price is paid to producers


A person who grows crops or creates items to provide products

A person who purchases products



### Matching symbol to definition







Grown by farmers to provide us with food

Buying and selling products

A label to identify a Fairtrade product



### Matching symbol to definition








The part of a cocoa plant which contains the cocoa beans

A plant from which sugar is produced

Small pieces of dried leaves used to make tea






Support















# Make a difference






# Make a difference










kindness








# Compassion for farmers






Support















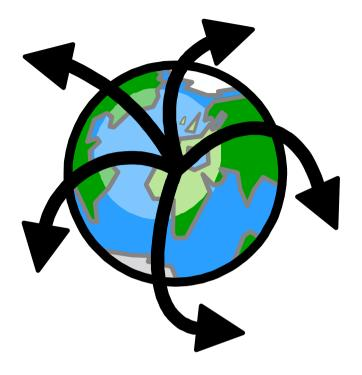
# Make a difference






# Make a difference










kindness







# Compassion for farmers



### Wordsearch

Differentia	Differentiated Wordsearches						
A range of	A range of wordsearches that children can access at all levels						
Page 2	rge 2 Fully highlighted for children to match the words						
Page 3	Initial letter of each word highlighted						
Page 4	Middle letter highlighted as a guide						
Page 5	Blank						
Page 6	Answers						

















I can match the words

a wordsearch.

P	R	0	D	U	C	T	М	T	V	L	P
R	X	G	Α	Н	S	Ε	A	L	Ε	М	R
E	C	I	N	G	F	Α	Q	С	N	S	0
F	Α	R	M	Ε	R	C	Y	0	Q	М	D
Α	R	Α	C	Ε	W	Ε	Ι	F	0	P	U
I	Y	В	R	I	L	S	В	F	Т	U	С
R	S	В	C	N	V	T	N	Ε	Z	I	Ε
Т	X	C	0	N	S	U	М	Ε	R	D	R
R	0	0	Н	Ε	U	R	В	X	В	Q	S
Α	М	C	G	Z	G	T	I	Α	R	V	М
D	P	0	Z	P	Α	D	T	X	A	D	Ε
Ε	L	Α	A	N	R	S	R	F	٧	X	Z

FAIRTRADE FAIRTRADE	PRODUCT	FARMER
TEA	PRODUCER	COCOA
CONSUMER	COFFEE	SUGAR

























I can

find

the words

in

a wordsearch

using

the first

letter

to help.

Р	R	0	D	U	С	T	M	T	٧	L	P
R	X	G	A	Н	S	Ε	Α	L	Ε	М	R
Ε	C	I	N	G	F	A	Q	С	N	S	0
F	Α	R	M	Ε	R	C	Υ	0	Q	М	D
Α	R	A	C	Ε	W	Ε	I	F	0	Р	U
I	Y	В	R	I	L	S	В	F	T	U	C
R	S	В	C	N	V	T	N	Ε	Z	I	Ε
Т	X	C	0	N	S	U	М	Ε	R	D	R
R	0	0	Н	Ε	U	R	В	X	В	Q	S
Α	М	C	G	Z	G	T	I	A	R	V	M
D	P	0	Z	P	Α	D	Т	X	A	D	Ε
Ε	L	A	Α	N	R	S	R	F	٧	X	Z

FAIRTRADE FAIRTRADE	PRODUCT	FARMER
TEA	PRODUCER	<b>C</b> OCOA
CONSUMER	COFFEE	<b>S</b> UGAR

























find I can

the words

in

a wordsearch

using

the middle

letter to help.

P	R	0	D	U	С	T	M	T	٧	L	Р
R	X	G	Α	Н	S	Ε	Α	L	Ε	M	R
Ε	C	I	N	G	F	Α	Q	C	N	S	0
F	A	R	M	Ε	R	C	Υ	0	Q	M	D
A	R	A	C	Ε	W	Ε	I	F	0	P	U
I	Y	В	R	I	L	S	В	F	T	U	C
R	S	В	C	N	V	T	N	Ε	Z	I	Ε
Т	X	C	0	N	S	U	М	E	R	D	R
R	0	0	Н	Ε	U	R	В	X	В	Q	S
Α	M	C	G	Z	G	T	I	A	R	V	M
D	P	0	Z	P	A	D	T	X	A	D	E
Ε	L	A	A	N	R	S	R	F	V	X	Z

FAIRTRADE FAIRTRADE	PRODUCT	FA <b>R</b> MER
TEA	PRODUCER	COCOA
CON <b>S</b> UMER	COFFEE	SU <b>G</b> AR













I can

solve

a wordsearch.


P	R	0	D	U	С	T	М	T	٧	L	P
R	X	G	Α	Н	S	Ε	A	L	Ε	М	R
Ε	C	I	N	G	F	A	Q	C	N	S	0
F	Α	R	M	Ε	R	C	Y	0	Q	М	D
Α	R	Α	C	Ε	W	Ε	I	F	0	Р	U
I	Y	В	R	Ι	L	S	В	F	T	U	C
R	S	В	C	N	V	T	N	E	Z	I	Ε
Т	X	C	0	N	S	U	М	Ε	R	D	R
R	0	0	Н	Ε	U	R	В	X	В	Q	S
Α	М	C	G	Z	G	T	I	Α	R	V	М
D	P	0	Z	P	Α	D	T	X	A	D	Ε
Ε	L	Α	Α	N	R	S	R	F	٧	X	Z

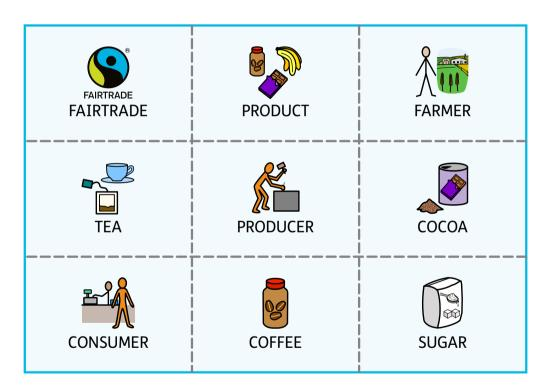
FAIRTRADE FAIRTRADE	PRODUCT	FARMER
TEA	PRODUCER	COCOA
CONSUMER	COFFEE	SUGAR



#### Wordsearch































<u> </u>	·	·	·	











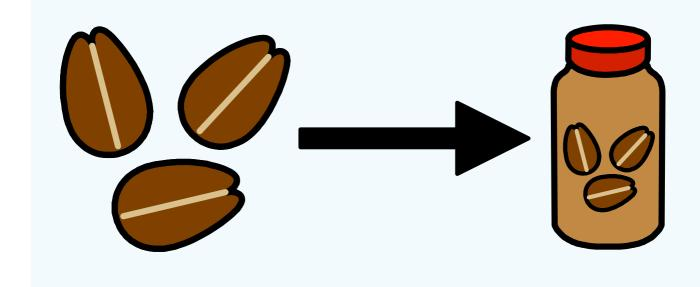






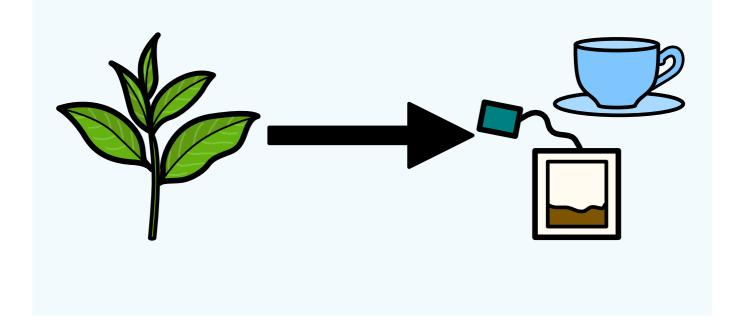



















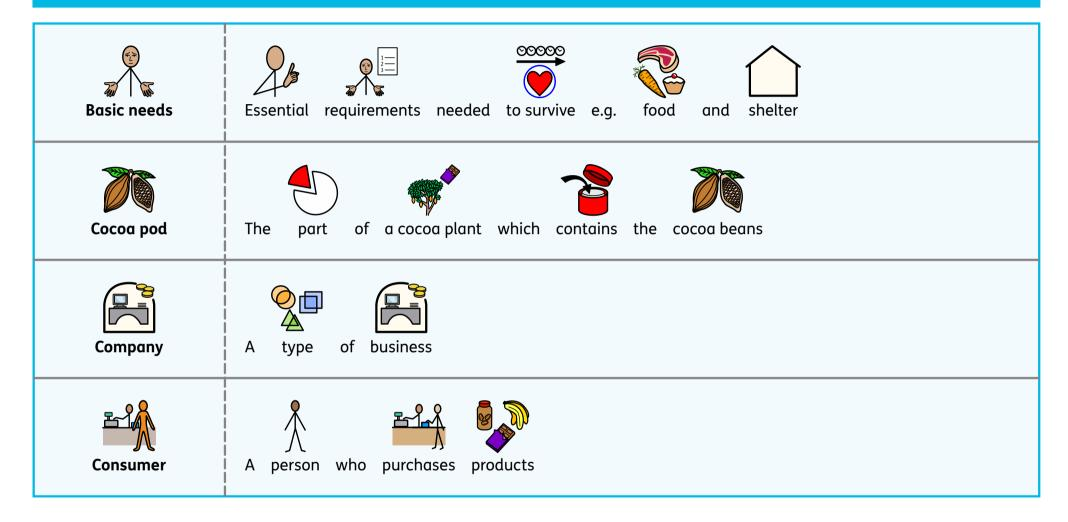
### **Teaching Resources**

Flashcards, word cards and a glossary have been produced to support teaching and learning of this topic.

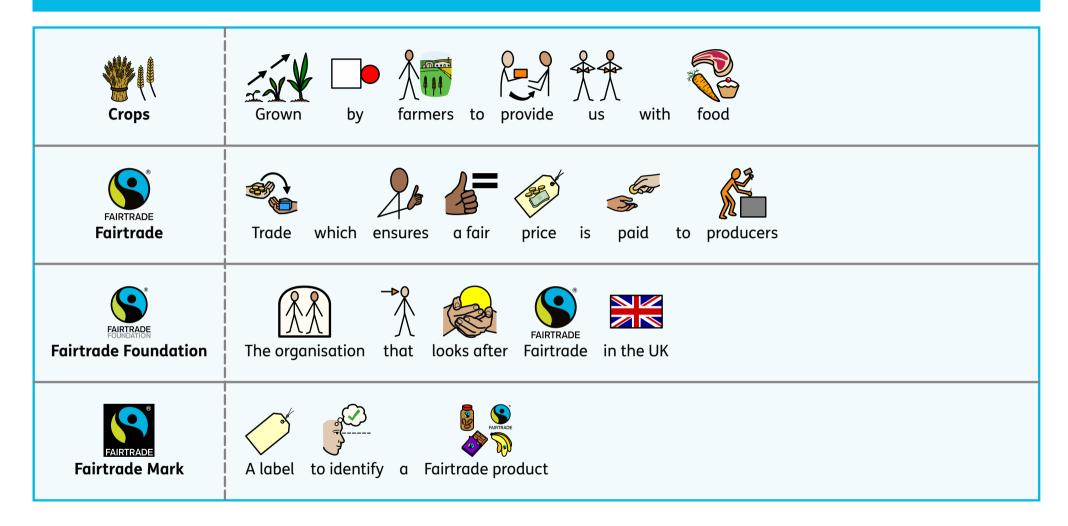
- Glossary
- Large Flashcards
- Small Flashcards
- Word Cards
- Word Mat



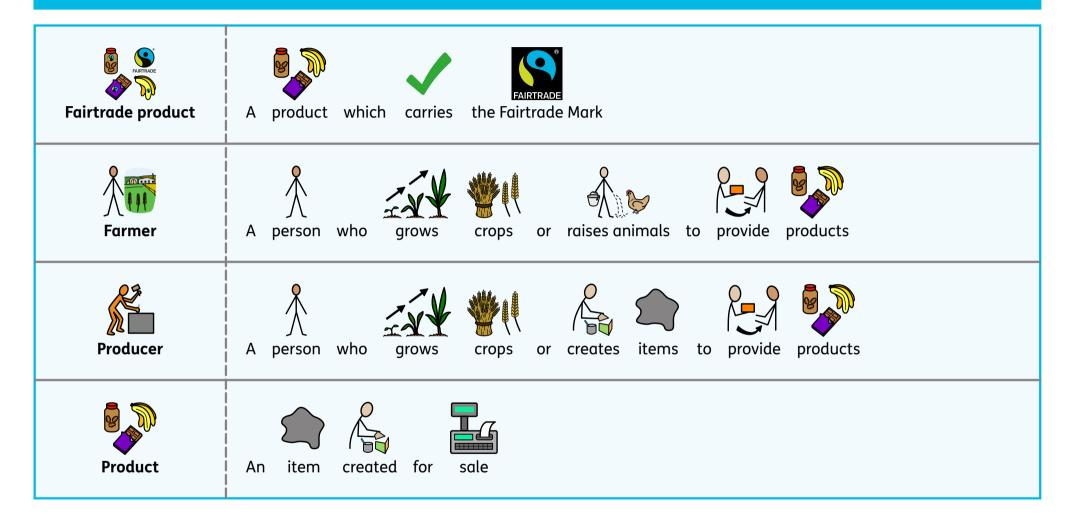




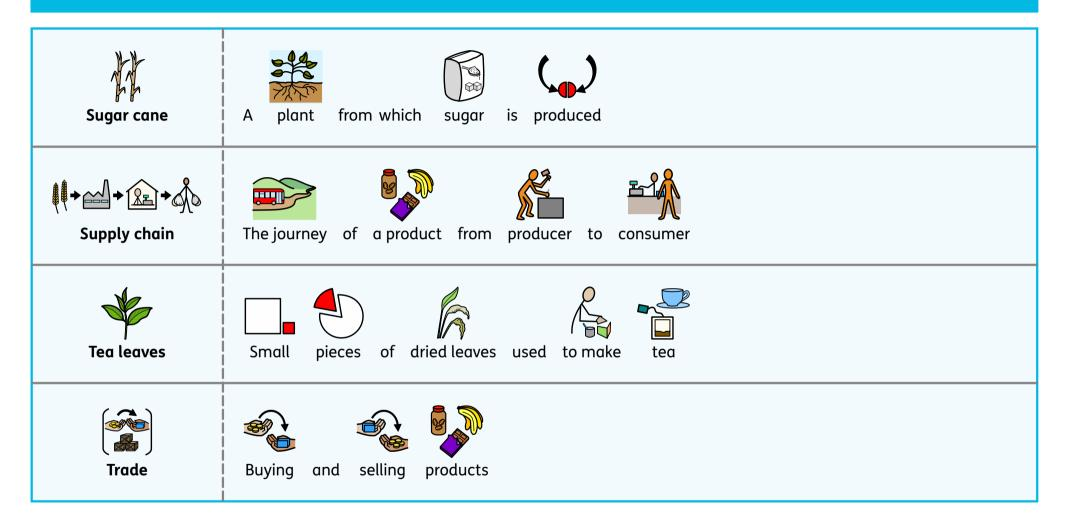


























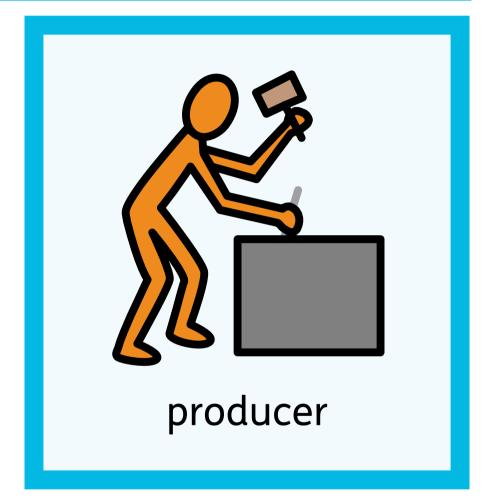













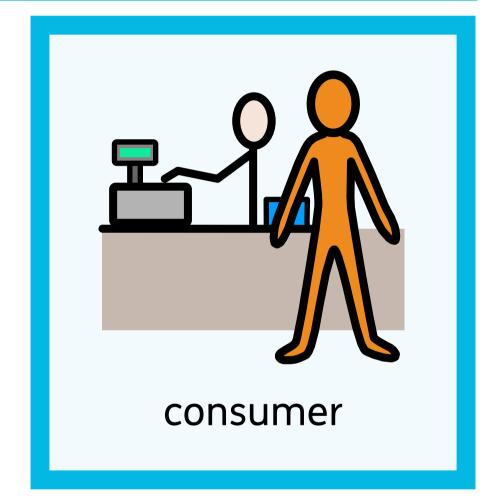












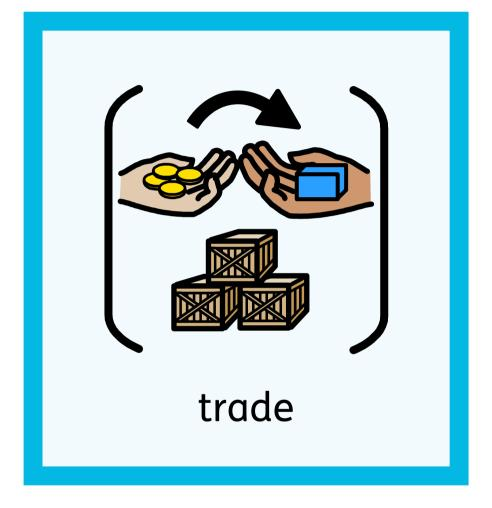


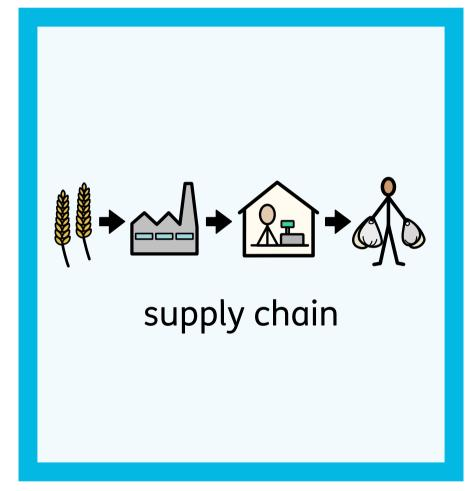

























































Small Flashcards Page 1 of 5











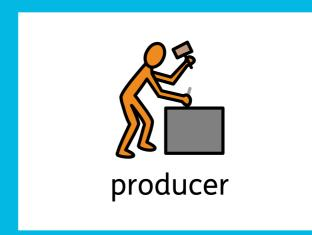







Small Flashcards Page 2 of 5















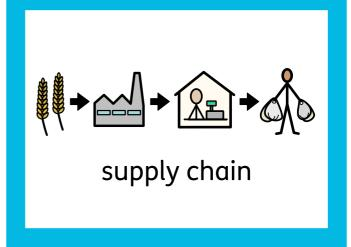


Small Flashcards Page 3 of 5

















Small Flashcards

Page 4 of 5









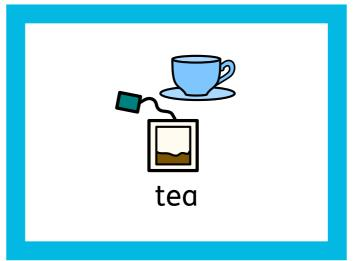




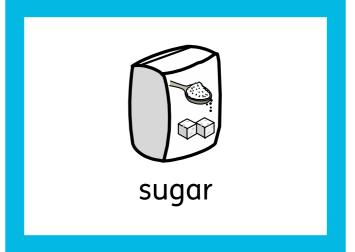


Small Flashcards Page 5 of 5











Word Cards Page 1 of 6



### **Fairtrade**




### Fairtrade Mark



## Fairtrade Foundation



Fairtrade products






fair world



Word Cards
Page 2 of 6



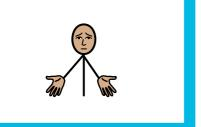
# fair wages



farmer



producer



basic needs



crops



Word Cards
Page 3 of 6



# products



### consumer



## choices



## company



### trade




Word Cards Page 4 of 6




# supply chain



### clothes



### bananas




cocoa beans



cocoa pod



Word Cards
Page 5 of 6



### cocoa



### chocolate



## coffee beans



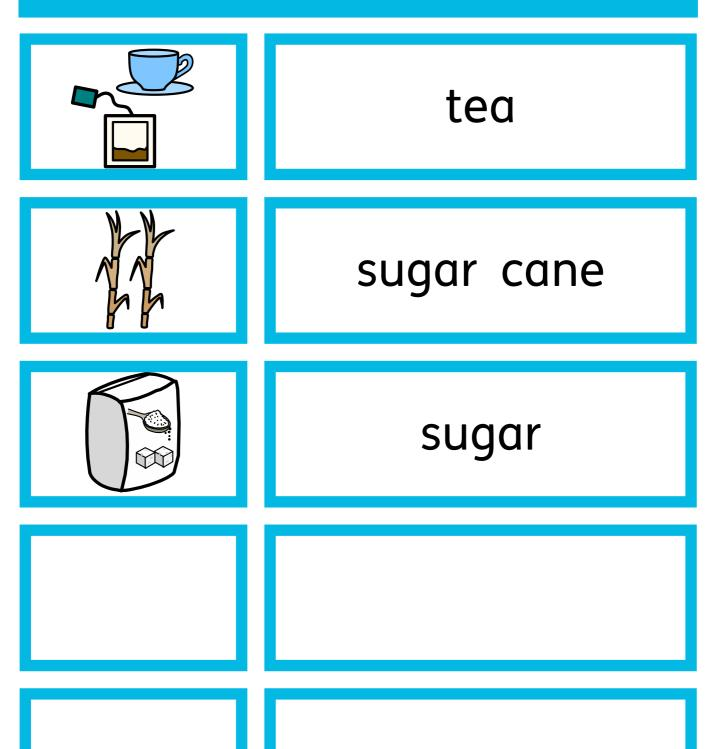
## coffee



## tea leaves



Word Cards Page 6 of 6





#### Fairtrade Word Mat

