

Website: Telephone: Email: www.widgit.com/support 01926 333680 support@widgit.com

Widgit Online Resources

Save time with Widgit Online's ready-made symbol resource packs available in the **Resources** section of Widgit Online. These packs are developed to suit a range of activities and needs and are available to purchase and add to your account at any time. Some account types come with additional symbol resources already included.

You can also access some example files and purchase the **Dual Language Feature** here.

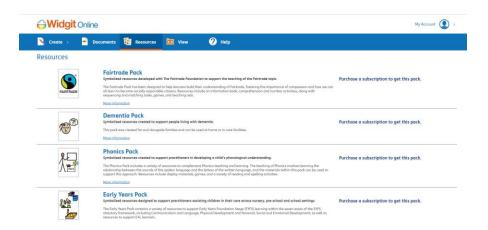
Where to Access

Click on **Resources** in the main menu:





All Resources that are available to you are listed on this page



Before You Begin

Please ensure that you have set your billing country (your options will be restricted until you do this – not all resources are available in all countries:



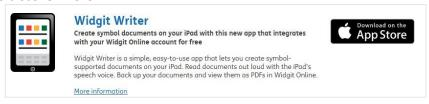
If You Have a Licence Key

If you have a licence key for a resource that you have pre-ordered add this here, and click **Submit:**



Widgit Writer

Widgit Writer is an iPad App that can be linked to your Widgit Online account. Click the More information link to discover more:



Widgit Online Example Files

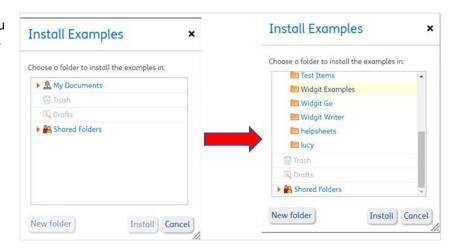
We have provided some free-of charge example files to help you to get started.

1. Click the button to install



A pop-up will appear. You can choose where to save

 create a new
 folder if you wish. Click
 Install when you are ready.



 You will see a pop-up to confirm the files are being installed. The Examples will now be available for you to access.



Buy and Install Pre-Made Resources

 To buy a pre-made resource, click the Add to basket button.



Once you have done this all resources in your basket will be highlighted



 The basket total can be seen at the top of the page. Click Check out and complete the payment as directed.



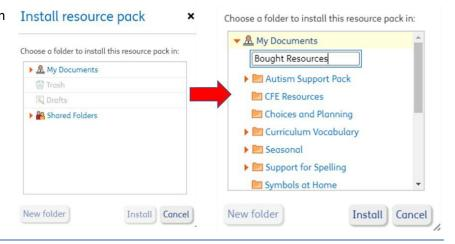
Once purchased, the resource will be greyed out on the screen.



5. Click the button to install.



6. A pop-up will appear. You can choose where to save — create a new folder if you wish. **Click Install** when you are ready.



You will see this is installing.
 Once complete
 the resource will be in the
 account, wherever you saved
 it.

Starting resource pack installation... 🗶

The **Dual Language Feature Pack** allows you to use templates which can display text in 2 languages. This is a paid for Resource

 If you have been sent a key for Dual Language (for example if you purchased it at the same time as your subscription), apply it here.



2. If you already have an account and wish to buy the Dual Language Feature pack, click to Add to basket



The basket total can be seen at the top of the page. Click Check out and complete the payment as directed.



 Once purchased the feature will be switched on. The Dual Language Templates are now active on your account